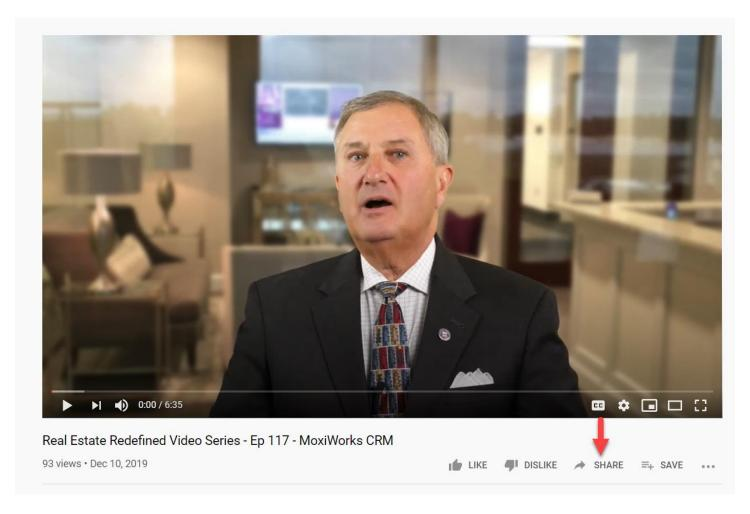
## Adding a Featured Video to Your Homepage

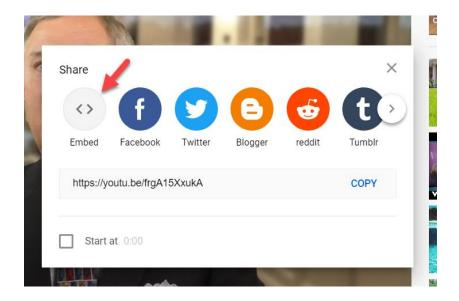
When setting up your website, you might want to add a special video for your visitors. You can easily add a video to your homepage from Vimeo or YouTube using the information below:

## **Adding a Featured Video to Your Homepage**

- 1. Go to your video sharing site. In this example, we will be using YouTube.
- 2. On the video, you wish to add, click Share (see below).

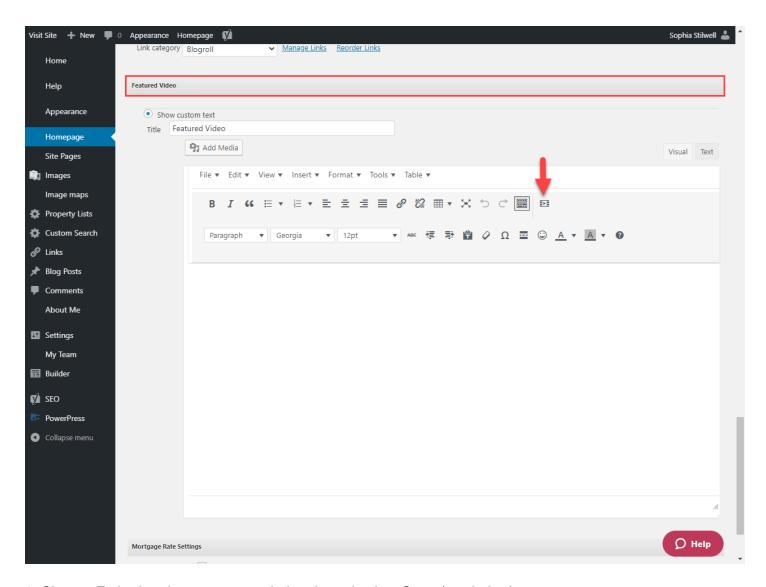


3. Go to Embed Code and copy the provided code (see below).

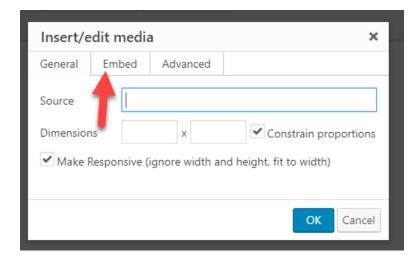


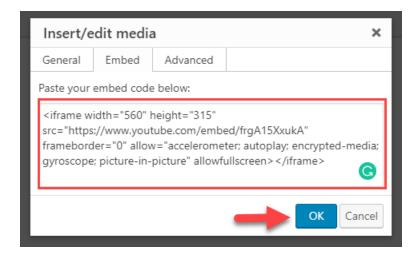


- 4. Navigate to your website Homepage.
- 5. Under Featured Video, select the Insert/edit Media option (see below).



6. Choose Embed and paste your copied code and select Save (see below).





7. Publish your homepage when finished (see below).

